


# **WOOD DOORS**

IN-STOCK EXTERIOR & INTERIOR





## TABLE OF CONTENTS

Exterior Doors3-26						
Contemporary Collection4						
Craftsman Collection6						
Exterior French Doors20						
WaterBarrier® Exterior French Doors 21						
Entry Doors22						
Exterior Utility Doors24						
Exterior Panel Doors25						
Fire-Rated Panel Doors26						
Interior Doors27-32						
Interior French Doors28						
Interior Panel Doors31						
Knotty Alder33-39						
Craftsman Collection34						
Entry Doors36						
Fire-Rated Doors36						
Interior French Doors37						
Interior Barn Doors38						
Interior Panel Doors39						
Redi-Prime®41-43						
Interior French Doors42						
Interior Barn Doors42						
Interior Panel Doors43						
Care & Finishing44						
Warranty46						
Custom Doors & Specials47						

### SIMPSON DOOR COMPANY

A door is the warm greeting as you enter the home; the welcoming promise of the world beyond as you leave those walls behind. The closing of a door can bring comfort and security; the opening leads to possibilities and wonder. As the first and last impression, a door is not only representative of your creativity and style, but it's also a passage to and from life's events. Choose the right door and welcome beauty, elegance, character, and of course, unparalleled quality to your life.

A few notes as you select your door design; all door products in this brochure are shown as viewed from the exterior of the home. Please keep this in mind when choosing door handing.

Each door is unique due to the natural characteristics of wood. Doors shown are a good representation of what you can expect, but woodgrain patterns and color will vary.

## ALLIANCE DOOR PRODUCTS

Alliance Door Products is a major supplier of doors and millwork.

As a prominent wholesale distributor and door expert, Alliance Door Products takes pride in offering excellent products and services, including full pre-hanging and machining capabilities. We carry respected brands such as Simpson and support them in the marketplace with stocking programs and outstanding customer service.

Please note that not all models are stocked at each branch.

Alliance Door Products branches share inventory and use

Simpson Door Redi-Ship® program for fast delivery.

UltraBlock® Technology FP1 3/4" Flat Panel with Ovolo Sticking No UltraBlock® Technology FP2 3/8" Flat Panel with Ovolo Sticking WaterBarrier® 3/4" Fire Rated Flat Panel with Shaker Sticking **S1** Shaker; 3/4" Flat Panel with Square Sticking ♦2 3/4" Fire Rated Flat Panel with Ovolo Sticking **S2** Shaker; 3/8" Flat Panel with Square Sticking ♦3 1-7/16" Fire Rated Panel with Ovolo Sticking RP1 1-1/4" Innerbond® Double Hip-Raised Panel wih Ovolo Sticking P 3/4" Plank Panel with 3/8" Wide Grooves RP2 1-7/16" Innerbond® Double Hip-Raised Panel wih Ovolo Sticking V 1-7/16" Innerbond® Double Hip-Raised Panel, Beaded V-Groove RP3 3/4" Double Hip-Raised Panel wih Ovolo Sticking

# EXTERIOR DOORS





#### ULTRABLOCK® TECHNOLOGY

UltraBlock® technology, the Alliance Door Product standard for Exterior Collection doors, integrates a composite block into the bottom of the stiles, where water infiltration can occur. Our exclusive Weather Seal™ process provides additional protection against moisture penetrating the bottom of the door.

- Composite block material finger-jointed into the bottom of the stiles eliminates water infiltration
- Minimizes the possibility of stile and rail separation
- Eliminates bottom rail and lower stile decay
- Reduces buckling and swelling of bottom rail and lower stile components
- Improves warp resistance
- 5-year warranty



## CONTEMPORARY COLLECTION

Like the trees we use in our handcrafted wood products, contemporary design is living, adapting and ever changing. We are proud to offer this collection of Contemporary Doors that draws the best of modern design into the Simpson heritage. Enjoy clean lines, uncluttered looks and distinctive styles, all with the quality and craftsmanship you expect from us. So embrace the bold architectural features of modernism without sacrificing the warmth and durability of wood.



7404
Shaker Sticking
Clear IG
3'0" x 6'8"
Douglas Fir



7404 Shaker Sticking Satin Etch IG 3'0" x 6'8" Douglas Fir



7404 - 8'0" Shaker Sticking Clear IG 3'0" x 8'0" Douglas Fir



7404 - 8'0"
Shaker Sticking
Satin Etch IG
3'0" x 7'0" and 3'0" x 8'0"
Douglas Fir



7405 Shaker Sticking Clear IG 3'0" x 6'8" Douglas Fir



**7405**Shaker Sticking
Satin Etch IG
3'0" x 6'8"
Douglas Fir



7405 - 8'0" Shaker Sticking Clear IG 3'0" x 8'0" Douglas Fir



**7405 - 8'0"**Shaker Sticking
Satin Etch IG
3'0" x 8'0"
Douglas Fir



7406 Shaker Sticking Clear IG 3'0" x 6'8" Douglas Fir



**7406**Shaker Sticking
Satin Etch IG
3'0" x 6'8"
Douglas Fir



7406 - 8'0" Shaker Sticking Clear IG 3'0" x 8'0" Douglas Fir



7406 - 8'0"

Shaker Sticking
Satin Etch IG
3'0" x 8'0"

Douglas Fir



7409 Shaker Sticking Clear IG 3'0" x 6'8" Douglas Fir







## 4974 Door | 4973 Sidelite

Square Grook | 4373 Siderice Satine Grook | 472" x 6'8" Sidelite 3'0" x 6'8" Door | 1'2" x 6'8" Sidelite Douglas Fir



## 

## 4974 - 8'0" Door | 4973 - 8'0" Sidelite

Square Groove Satin Etch, Low-E, or Rooftop IG 3'0" x 8'0" Door | 1'2" x 8'0" Sidelite Douglas Fir



7406 Shaker | Douglas Fir

These new additions to the Contemporary Collection are available in your choice of the following IG glass types:







Low-E

Satin Etch

Rooftop



## CRAFTSMAN COLLECTION | DOUGLAS FIR



Fine craftsmanship has been a cornerstone of American architecture for generations. This foundation of quality and attention to detail made this country great. Simpson's commitment to building the best doors is as strong today as it was when we began over 100 years ago.

Our Craftsman Collection allows you to capture the essence of this fine tradition, while making a statement that distinctly reflects your lifestyle.

The difference is in the details.

All Craftsman doors come standard with UltraBlock® Technology and a 5-year warranty.

7662 | Douglas Fir





6811 Clear IG 3'0" x 6'8" Douglas Fir





6812 TDL Clear IG 3'0" x 6'8" Douglas Fir



FP1

6813 TDL\* Clear IG 3'0" x 6'8" Douglas Fir \*TDL available with Beveled Glass



FP1

6801 Clear IG 3'0" x 6'8", 3'0" x 7'0", and 3'6" x 6'8" Douglas Fir



FP1

6801 - 8'0"

Clear IG 3'0" x 8'0" Douglas Fir



6802 TDL Clear IG 3'0" x 6'8", 3'0" x 7'0", and 3'6" x 6'8" Douglas Fir



**6802 - 8'0" TDL** Clear IG 3'0" x 8'0" Douglas Fir



**6803 TDL** Clear IG 3'0" x 6'8", 3'0" x 7'0", and 3'6" x 6'8" Douglas Fir



**6803 - 8'0" TDL** Clear IG 3'0" x 8'0" Douglas Fir



**6861**with optional 9540 dentil shelf Clear IG
3'0" x 6'8"
Douglas Fir



**6862 TDL**Clear IG
3'0" x 6'8"
Douglas Fir



6863 TDL Clear IG 3'0" x 6'8" Douglas Fir



**6801**with Angled Mutt Clear IG 3'0" x 6'8"
Douglas Fir



6802 TDL with Angled Mutt Clear IG 3'0" x 6'8" Douglas Fir



**6803 TDL** with Angled Mutt Clear IG 3'0" x 6'8" Douglas Fir



6801 with Arched Rail Clear IG 3'0" x 6'8" Douglas Fir



6802 TDL with Arched Rail Clear IG 3'0" x 6'8" Douglas Fir



6803 TDL with Arched Rail Clear IG 3'0" x 6'8" Douglas Fir



6175 Sidelite Clear IG 1'2" x 6'8" Douglas Fir



6170 Sidelite Clear IG Low-E 1'2" x 6'8" Douglas Fir

## **DIVIDED LITE CONSTRUCTION**

Simpson has been manufacturing divided lite doors for over a century and provides two basic construction types, Simulated Divided Lite (SDL) and True Divided Lite (TDL). Craftsman doors with decorative glass are now constructed with Simulated Divided Lites.

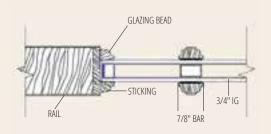
# SIMULATED DIVIDED LITE (SDL) FOR EXTERIOR DOORS

Features a single insulated glass unit (IG) with bars applied to the glass surface, providing the look of traditional True Divided Lites with improved performance. The 7/8" wide SDL bars allow more viewing area and the single glass unit improves energy efficiency.

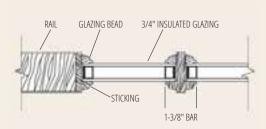
# TRUE DIVIDED LITE (TDL) FOR EXTERIOR AND INTERIOR DOORS

Features individual glass units divided by muntin bars. TDL construction is available for doors with IG or single glazed (SG).

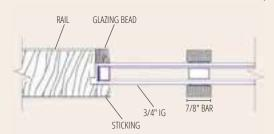
#### SDL WITH IG IN OVOLO PROFILE



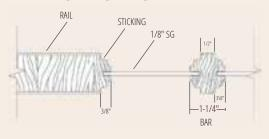
#### TDL WITH IG IN OVOLO PROFILE



#### SDL WITH IG IN SHAKER PROFILE OPTION (call for quote)



#### TDL WITH IG WITH CLAMP GLAZE







**7228 TDL** Clear IG 3'0" x 6'8" Douglas Fir



V

**7218 Door | 7219 Sidelite TDL** Clear IG 3'0" x 6'8" Door | 1'2" x 6'8" Sidelite Douglas Fir



RP2

**7664 TDL** Clear IG 3'0" x 6'8" Douglas Fir



RP2

**7662 Door | 7663 Sidelite TDL** Clear IG 3'0" x 6'8" Door | 1'2" x 6'8" Sidelite Douglas Fir







7662 Door | 7663 Sidelite TDL

Clear IG 3'0" x 8'0" Door | 1'2"x 8'0" Sidelite Douglas Fir





77860 TDL Nantucket® Collection 10-Year Warranty Low-E 3'0" x 6'8" Douglas Fir





## 7860 Door | 7260 Sidelite TDL

Clear IG and Beveled IG 3'0" x 6'8" Door | 1'2" x 6'8" Sidelite Douglas Fir



UltraBlock® Technology

No UltraBlock® Technology

V 1-7/16" Innerbond® Double Hip-Raised Panel, Beaded V-Groove

RP2 1-7/16" Innerbond® Double Hip-Raised Panel wih Ovolo Sticking

S1 Shaker; 3/4" Flat Panel with Square Sticking

Featured in Beauty Image

IG = 3/4" Insulated Glass TDL = True Divided Lite







Four Square® I\* 6951

Black Caming 3'0" x 6'8" Douglas Fir



FP1

Four Square® II\* 6961

Black Caming 3'0" x 6'8", 3'0" x 7'0", and 3'6" x 6'8" Douglas Fir



FP1

Four Square® II\* 8'0" 6961

Black Caming 3'0" x 8'0" Douglas Fir





Four Square® III\* 6971

Black Caming 3'0" x 6'8" Douglas Fir



FP1 🗘

Four Square® II\* 6961

with Angled Mutt Black Caming 3'0" x 6'8" Douglas Fir





with Arched Rail Black Caming 3'0" x 6'8" Douglas Fir



FP1

## Four Square® I\* Sidelites

6179 | 6176

Black Caming 1'2" x 6'8" Douglas Fir



#### **Dentil Shelf Options**

9541

### Large Tooth

#### 9540 Small Tooth

## 9510

Large Tooth Sidelite Dentil



FP1 3/4" Flat Panel with Ovolo Sticking

Featured in Beauty Image

\* Door glass not reversible. As viewed from exterior of home.









Solano® I 6851

Black Caming 3'0" x 6'8" Douglas Fir



FP1

# Solano® II 6841

with optional 9541 dentil shelf Black Caming 3'0" x 6'8", 3'0" x 7'0", and 3'6" x 6'8" Douglas Fir







**Solano® II 8'0" 6841**Black Caming 3'0" x 8'0" Douglas Fir






# Solano® III 6881 Black Caming

3'0" x 6'8" Douglas Fir





Solano® II 6841 with Angled Mutt Black Caming 3'0" x 6'8" Douglas Fir









Solano® II 6841

with Arched Rail Black Caming 3'0" x 6'8" Douglas Fir



FP1

Avondale® I 36852 SDL

Black Caming 3'0" x 6'8" Douglas Fir



FP1

Avondale® II 36842 SDL

Black Caming 3'0" x 6'8", 3'0" x 7'0", and 3'6" x 6'8" Douglas Fir



FP1

Avondale® II 8'0" 36842 SDL

Black Caming 3'0" x 8'0" Douglas Fir



FP1

Avondale® III 36882 SDL

Black Caming 3'0" x 6'8" Douglas Fir





Avondale® II 36842 SDL

with Angled Mutt Black Caming 3'0" x 6'8" Douglas Fir



FP1

Avondale® II 36842 SDL

with Arched Rail Black Caming 3'0" x 6'8" Douglas Fir



FP1

Valencia<sup>™</sup> I 36853 SDL

Black Caming 3'0" x 6'8" Douglas Fir





Valencia™ II 36843 SDL

Black Caming 3'0" x 6'8", 3'0" x 7'0", and 3'6" x 6'8" Douglas Fir



FP1

Valencia<sup>™</sup> II 8'0" 36843 SDL

Black Caming 3'0" x 8'0" Douglas Fir



FP1

Valencia™ III 36883 SDL

Black Caming 3'0" x 6'8" Douglas Fir



FP1

Valencia™ II 36843 SDL

with Arched Rail Black Caming 3'0" x 6'8" Douglas Fir



FP1

Solano® I Sidelites 6174 | 6171

Black Caming 1'2" x 6'8" Douglas Fir





Large Tooth Sidelite Dentil

UltraBlock® Technology

FP1 3/4" Flat Panel with Ovolo Sticking

SDL = Simulated Divided Lite



FP1

Holbrook™ I 6831

Silver Caming 3'0" x 6'8" Douglas Fir



FP1

Holbrook™ II 6821

Silver Caming 3'0" x 6'8", 3'0" x 7'0", and 3'6" x 6'8" Douglas Fir



FP1

Holbrook™ II 8'0" 6821

Silver Caming 3'0" x 8'0" Douglas Fir



FP1

Holbrook™ III 6871

Silver Caming 3'0" x 6'8" Douglas Fir



FP1

#### Holbrook™ II 6821

with Angled Mutt Silver Caming 3'0" x 6'8" Douglas Fir



FP1

#### Holbrook™ II 6821

with Arched Rail Silver Caming 3'0" x 6'8" Douglas Fir



FP1

### Cortez<sup>™</sup>l 36832 SDL

Silver Caming 3'0" x 6'8" Douglas Fir



FP1

#### Cortez™ II 36822 SDL

Silver Caming 3'0" x 6'8", 3'0" x 7'0", and 3'6" x 6'8" Douglas Fir



FP1

#### Cortez™ II 8'0" 36822 SDL

Silver Caming 3'0" x 8'0" Douglas Fir



FP1

#### Cortez<sup>™</sup> III 36872 SDL

with optional 9540 dentil shelf Silver Caming 3'0" x 6'8" Douglas Fir



FP1

#### Cortez™ II 36822 SDL

with Arched Rail Silver Caming 3'0" x 6'8" Douglas Fir



FP1

#### Cortez™ II 36822 SDL

with Angled Mutt Silver Caming 3'0" x 6'8" Douglas Fir



FP1

#### Torrance® I 36832 SDL

with optional 9541 dentil shelf Silver Caming 3'0" x 6'8" Douglas Fir



FP1

#### Torrance® II 36823 SDL

Silver Caming 3'0" x 6'8", 3'0" x 7'0", and 3'6" x 6'8" Douglas Fir



FP1

#### Torrance® II 8'0" 36823 SDL

Silver Caming 3'0" x 8'0" Douglas Fir





Torrance® III 36873 SDL

Silver Caming 3'0" x 6'8" Douglas Fir



Ravenna™ I

6921 Black Caming 3'0" x 6'8" Douglas Fir



FP1

Ravenna™ II 6931

with Arched Rail Black Caming 3'0" x 6'8" Douglas Fir



FP1

#### Torrance™ II 36823 SDL

with Angled Mutt Silver Caming 3'0" x 6'8" Douglas Fir



FP1

#### Ravenna™ II 6931

Black Caming 3'0" x 6'8", 3'0" x 7'0", and 3'6" x 6'8" Douglas Fir



FP1 🚓

#### Ravenna™ Sidelites 6178 | 6177

Black Caming 1'2" x 6'8" Douglas Fir



FP1

# Torrance<sup>™</sup> II 36823 SDL

with Arched Rail Silver Caming 3'0" x 6'8" Douglas Fir



FP1

## Ravenna™ II 8'0"

6931 Black Caming 3'0" x 8'0" Douglas Fir



## FP1

#### Holbrook™ I Sidelite 6173

with optional 9510 dentil shelf Silver Caming 1'2" x 6'8" Douglas Fir



FP1

#### Holbrook™ Sidelite 6172

Silver Caming 1'2" x 6'8" Douglas Fir





#### Ravenna™ III 6941

with optional 9541 dentil shelf Black Caming 3'0" x 6'8" Douglas Fir



## FP1

#### Ravenna™ II 6931

with Angled Mutt Black Caming 3'0" x 6'8" Douglas Fir





9541 Large Tooth



# 9540

Small Tooth



### 9510

Large Tooth Sidelite Dentil



FP1 3/4" Flat Panel with Ovolo Sticking

SDL = Simulated Divided Lite





Talcott<sup>™</sup> I 36922 SDL

Black Caming 3'0" x 6'8" Douglas Fir



FP1 众



Talcott<sup>™</sup> II 36932 SDL

Black Caming 3'0" x 6'8", 3'0" x 7'0", and 3'6" x 6'8" Douglas Fir



FP1

#### Talcott<sup>™</sup> II 8'0" 36932 SDL

Black Caming 3'0" x 8'0" Douglas Fir



FP1

Talcott<sup>™</sup> III 36942 SDL

Black Caming 3'0" x 6'8" Douglas Fir



FP1

Talcott<sup>™</sup> II 36932 SDL

with Arched Rail Black Caming 3'0" x 6'8" Douglas Fir





#### Talcott<sup>™</sup> II 36932 SDL

with Angled Mutt Black Caming 3'0" x 6'8" Douglas Fir





#### Palomar™ I 36923 SDL

Black Caming 3'0" x 6'8" Douglas Fir



FP1

#### Palomar<sup>™</sup> II 36933 SDL

Black Caming 3'0" x 6'8", 3'0" x 7'0", and 3'6" x 6'8" Douglas Fir



FP1

#### Palomar™ II 8'0" 36933 SDL

Black Caming 3'0" x 8'0" Douglas Fir



FP1

#### Palomar™ III 36943 SDL

Black Caming 3'0" x 6'8" Douglas Fir





#### Palomar™ II 6933 SDL

with Angled Mutt Black Caming 3'0" x 6'8" Douglas Fir



FP1

Palomar™ II 36933 SDL with Arched Rail Black Caming 3'0" x 6'8"

Douglas Fir









Ravenna<sup>™</sup> Sidelites 6178 | 6177

Black Caming 1'2" x 6'8" Douglas Fir



#### 9541 Large Tooth



#### 1 9510

Large Tooth Sidelite Dentil



UltraBlock® Technology




FP1 3/4" Flat Panel with Ovolo Sticking



Featured in Beauty Image

SDL = Simulated Divided Lite





FP1

#### Scottsdale Cactus® I 6984

Black Caming 3'0" x 6'8" Douglas Fir



FP1

#### Scottsdale Cactus® II 6972

Black Caming 3'0" x 6'8", 3'0" x 7'0", and 3'6" x 6'8" Douglas Fir



## FP1

#### Scottsdale Cactus® II 8'0" 6972

Black Caming 3'0" x 8'0" Douglas Fir



FP1

#### Scottsdale Cactus® III 6982

Black Caming 3'0" x 6'8" Douglas Fir



FP1

#### Scottsdale Cactus® II 6972

with Angled Mutt Black Caming 3'0" x 6'8" Douglas Fir



## FP1

#### Scottsdale Cactus® II 6972

with Arched Rail Black Caming 3'0" x 6'8" Douglas Fir



FP1

## Scottsdale Cactus® Sidelites

6182 | 6185 Black Caming 1'2" x 6'8" Douglas Fir



FP1

#### Northwest Garden® I 6991

Black Caming 3'0" x 6'8" Douglas Fir



## FP1

#### Northwest Garden® II 6992

Black Caming 3'0" x 6'8", 3'0" x 7'0", and 3'6" x 6'8" Douglas Fir



## FP1

#### Northwest Garden® II 8'0" 6992

Black Caming 3'0" x 8'0" Douglas Fir



FP1

## Northwest Garden® III

Black Caming 3'0" x 6'8" Douglas Fir



FP1

#### Northwest Garden® II 6992

with Angled Mutt Black Caming 3'0" x 6'8" Douglas Fir





#### Northwest Garden® II 6992

with Arched Rail Black Caming 3'0" x 6'8" Douglas Fir





#### Northwest Garden® Sidelites 6187 | 6186

Black Caming 1'2" x 6'8" Douglas Fir



FP1

California Poppy® I 6980

Black Caming 3'0" x 6'8" Douglas Fir



FP1

#### California Poppy® II 6962

with Arched Rail Black Caming 3'0" x 6'8" Douglas Fir



FP1

#### Portsmouth® 6366

Black Caming



FP1

#### California Poppy® II 6962

Black Caming 3'0" x 6'8", 3'0" x 7'0", and 3'6" x 6'8" Douglas Fir



FP1

#### California Poppy® Sidelites 6181 | 6184

Black Caming 1'2" x 6'8" Douglas Fir



FP1

#### California Poppy® II 8'0" 6962

Black Caming 3'0" x 8'0" Douglas Fir





#### California Poppy® III 6983

Black Caming 3'0" x 6'8" Douglas Fir



FP1

#### California Poppy® II 6962

with Angled Mutt Black Caming 3'0" x 6'8" Douglas Fir

#### **Dentil Shelf Options**

9541 Large Tooth



9540 Small Tooth



9510

Large Tooth Sidelite Dentil



FP1 3/4" Flat Panel with Ovolo Sticking

SDL = Simulated Divided Lite





3'0" x 6'8" Douglas Fir



FP1 Scarborough®

6316 Black Caming 3'0" x 6'8" Douglas Fir





#### Greenwich® 6356 with 6347 Sidelite

Black Caming 3'0" x 6'8" Door | 1'2" x 6'8" Sidelite Douglas Fir





# Greenwich® 8'0" 6356 with 6347 Sidelite

Black Caming 3'0" x 8'0" Door | 1'2" x 8'0" Sidelite Douglas Fir





## EXTERIOR FRENCH DOORS

The right doors can really make the view. French doors have been favorites of homeowners because they naturally connect living spaces with outdoor settings by allowing light to pass through.

Our Exterior French doors are made with Simulated Divided Lite (SDL).



M 7002 Low-E IG 2'6", 2'8", 2'10", 3'0" x 6'8" and 3'0" x 8'0"

Douglas Fir



7002 Clear IG 2'6", 2'8", 2'10", 3'0" x 6'8" and 3'0" x 7'0" Douglas Fir



7701 Low-E IG 1'2" x 6'8" Douglas Fir



7002 Door | 7701 Sidelite Low-E IG 3'0" x 8'0" Door | 1'2" x 8'0" SideLite Douglas Fir



7037 Low-E IG 2'6", 2'8", 2'10", 3'0" x 6'8" Douglas Fir





A 37010 SDL Low-E IG 2'6", 2'8", 3'0" x 6'8" Douglas Fir

AllianceDoorProducts.com



MO 37015 SDL Low-E IG 2'6", 2'8", 3'0" x 6'8" Douglas Fir



37105 SDL Door | 37705 SDL Sidelite Low-E IG 2'8", 3'0" x 6'8" Door | 1'2" x 6'8" Sidelite Douglas Fir




A 37109 SDL Low-E IG 2'6", 3'0" x 6'8" Douglas Fir



**Bellaire®** 7598 with 7599 Sidelite Beveled IG 3'0" x 6'8" Door | 1'2" x 6'8" Sidelite Douglas Fir







#### WATERBARRIER® TECHNOLOGY

#### (Patent Pending)

WaterBarrier combines a medium density overlay (MDO) over the exterior surface of the door with PVC glazing beads for an exterior that's not only resistant to moisture, but provides a beautiful surface for paint. And when combined with any wood species on the inside, you can match your interior woodwork and keep the warmth and natural beauty that wood provides.



## WATERBARRIER® EXTERIOR FRENCH DOORS

French doors with WaterBarrier technology are paint grade on the exterior and natural wood, stain grade on the interior or WaterBarrier exterior side and primed on interior side. With WaterBarrier technology you'll maximize your view of the outdoors, while keeping the elements of nature at bay.





7002 Low-E IG 2'6", 2'8", 2'10", 3'0" x 6'8" Douglas Fir





37010 SDL Low-E IG 2'6", 2'8", 3'0" x 6'8" Douglas Fir





37015 SDL Low-E IG 2'8", 3'0" x 6'8" Douglas Fir









## ENTRY DOORS | DOUGLAS FIR

When you have discerning taste, you put a lot of thought into the things you select in life. You strive to capture a smart design, as well as make smart decisions. Simpson's Entry doors are an array of charismatic doors, delivering great value, highlighted by a range of tasteful decorative glass configurations. Create a door that heeds your style, and your sensibility. Simpson doors transform ordinary openings into attention-grabbing entryways.





FIR





Venetia® IV 4245

Black Caming 5/8" IG 3'0" x 6'8" Douglas Fir



RP1 😭

St. Tropez IV 4243 with 4233 Sidelite

Black Caming 5/8" IG 3'0" x 6'8" | 1'2" x 6'8" Sidelite Douglas Fir



RP1

St. Tropez II 4232

Black Caming 5/8" IG 3'0" x 6'8" Door Douglas Fir





Venetia® II 4234 with 4235 Sidelite

Black Caming 5/8" IG 3'0" x 6'8" Door | 1'2" x 6'8" Sidelite Douglas Fir



RP1

**4226** 5/8" IG 3'0" x 6'8" Douglas Fir



RP1

#### 4228

Beveled 5/8" IG 3'0" x 6'8" Douglas Fir



RP1

#### 4246

5/8" IG 3'0" x 6'8" Douglas Fir



RP2

37120

IG 3'0" x 6'8" Douglas Fir



RP3

Tudor II 4041

Operable Speaking Port 3'0" x 6'8" Douglas Fir



FP1

Exeter® 6574

Silver Caming IG 3'0" x 6'8" Douglas Fir





#### Catalina II 7594 with 7595 Sidelite

Beveled IG 3'0" x 6'8" Door | 1'2" x 6'8" Sidelite Douglas Fir



RP2

Venetia® 6424 with 6425 Sidelite

Black Caming 3'0 x 6'8" Door | 1'2" x 6'8" Sidelite Douglas Fir



RP2

Venetia® 8'0" 6424

Black Caming 3'0" x 8'0" Douglas Fir





Pamplona®\* 6420 with 6421 Sidelite

Black Caming 3'0 x 6'8" Door | 1'2" x 6'8" Sidelite Douglas Fir



## EXTERIOR UTILITY DOORS

Exterior Utility Doors provide greater privacy than French door while allowing more daylight to pass through than panel doors. These doors are an ideal choice for side and back entrances, but can also be at home in Cottage style applications. These are made with Simulated Divided Lite (SDL) construction and UltraBlock® Technology.







**7008** Low-E IG 2'8", 3'0" x 6'8"

Douglas Fir



**7081 FP**Low-E IG
2'8", 3'0" x 6'8"
Douglas Fir



**7081 RP** Low-E IG 2'8", 3'0" x 6'8" Douglas Fir



**7044 Door | 7702 Sidelite**Low-E IG
2'8", 3'0" x 6'8" Door | 1'2" x 6'8" Sidelite
Douglas Fir



**37944 SDL**2'8", 3'0" x 6'8"
Douglas Fir



37703 Sidelite Low-E IG 1'2" x 6'8" Douglas Fir



Featured in Beauty Image
IG = 3/4" Insulated Glass
SDL = Simulated Divided Lite

HEMLOCK

There's a certain comfort in tradition. The passing down of skills and beliefs from generation to generation means you know exactly what to expect. Our panel doors are made to be part of life's journey, no matter where it takes you.

For over 100 years, Simpson has been engineering wood doors using the latest technologies. It's what we know. It's who we are. It's why you can expect the very best from every Simpson solid wood panel door.



49900

Flush Wood stave core Dowel-pinned stile & rail joinery Book matched face veneers Douglas Fir



51 70782

Available standard or 5-1/2" wide stiles 3'0" x 6'8" Western Hemlock



7282 3'0" x 6'8" Douglas Fir



7230 3'0" x 6'8" Douglas Fir



**S1** 70760 2'8", 3'0" x 6'8" Douglas Fir



70760 2'8", 3'0" x 6'8" Western Hemlock



7130 2'8", 3'0" x 6'8" Douglas Fir



2130 2'8", 3'0" x 6'8" Douglas Fir and Western Hemlock



7344 Available standard or 5-1/2" wide stiles 3'0" x 6'8" Douglas Fir



2044 2'8", 3'0" x 6'8" Douglas Fir and Western Hemlock



N V 7324 3'0" x 6'8" Douglas Fir



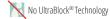
465 2'8", 3'0" Available standard or 5-1/2" wide stiles Western Hemlock



## FIRE-RATED PANEL DOORS | 20-MINUTE

Fire-Rated panel doors are a requirement for the door passage into your garage. We offer a wide variety of door designs that will allow you to complete your home package. (UltraBlock® is not available with Fire Doors.)

Fire Doors carry a 1-year warranty.



- 61 3/4" Fire Rated Flat Panel with Shaker Sticking
- 3/4" Fire Rated Flat Panel with Ovolo Sticking
- 1-7/16" Fire Rated Panel with Ovolo Sticking



9320 Shaker 2'8", 3'0" x 6'8" Douglas Fir



9220 FP Ovolo Sticking 2'8", 3'0" x 6'8" Douglas Fir



9382 Shaker 2'8", 3'0" x 6'8" Douglas Fir and Western Hemlock



9330 Shaker 3'0" x 6'8" Douglas Fir



9360 Shaker 2'8", 3'0" x 6'8" Douglas Fir and Western Hemlock



9355 Shaker 2'8", 3'0" x 6'8" Douglas Fir and Western Hemlock



**9282 RP** 3'0" x 6'8" Douglas Fir and Western Hemlock



9265 RP 2'8", 3'0" x 6'8" Douglas Fir and Western Hemlock



9244 RP 2'8", 3'0" x 6'8" Douglas Fir and Western Hemlock



9255 RP 2'8", 3'0" x 6'8" Douglas Fir and Western Hemlock



9266 RP 2'8", 3'0" x 6'8" Douglas Fir and Western Hemlock

# INTERIOR DOORS





## INTERIOR FRENCH DOORS | DOUGLAS FIR | HEMLOCK

French doors add a certain flair to your home, and by letting in natural light they help create a warm feeling that's welcome in any type of room. Simpson French doors are available with a wide selection of glass options, any of which will elegantly complete the look you're striving for.

Our Interior French Doors are 1-3/8" thick and carry a 10-year warranty.



with seedy baroque Douglas Fir and Western Hemlock

1501 Shaker Quirk Bead

with seedy baroque Douglas Fir and Western Hemlock





#### 1501 Ovolo

Clear Glass Douglas Fir and Western Hemlock

#### 1501 Shaker | Quirk Bead

with narrow reed Douglas Fir and Western Hemlock





#### 1501 Ovolo

with narrow reed Douglas Fir and Western Hemlock

#### 1501 Shaker | Quirk Bead

with narrow reed Douglas Fir and Western Hemlock





G

1501 Ovolo

Douglas Fir and Western Hemlock

Douglas Fir and Western Hemlock

1501 Shaker Quirk Bead

with rain

with rain

6'8"

## **(3**)

1501 Ovolo 1501 Shaker | Quirk Bead

Douglas Fir and Western Hemlock





#### 1310 Ovolo TDL

Clamped glazed Douglas Fir and Western Hemlock





G

1501 Ovolo

with satin etch

with satin etch

Douglas Fir and Western Hemlock

Douglas Fir and Western Hemlock

1501 Shaker Quirk Bead

#### 1315 Ovolo TDL

Clamped glazed 6'8" Douglas Fir





#### 1501 WLO Ovolo

Clear Glass 5-1/2" wide stiles 6'8" 1-3/4" only 2'6", 2'8", 3'0" x 6'8" and 3'0" x 7'0" Douglas Fir



SIZES IN STOCK

with MIRROR (one or two sided)

Douglas Fir and Western Hemlock

1501 Shaker | Quirk Bead with MIRROR (one or two sided)

Douglas Fir and Western Hemlock

G

1501 Ovolo

	2'0"	2'4"	2'6"	2'8"	3'0"
G	•	•	•	•	•
<b>3</b>	•	•	•		
G			•	•	•

Please note that not all models are stocked at each branch.



TDL = True Divided Lite



Quirk Bead interior French Doors 1501 Shaker and 8001 Shaker feature a Quirk glazing bead creating a thin shadow line for a contemporary look.
















# INTERIOR PANEL DOORS | DOUGLAS FIR | HEMLOCK

As life goes through your home, you need the right doors to be part of it. Our interior panel and bifold doors are created with the same level of care and craftsmanship that goes into every other Simpson door. The inside of your home has to feel just right, and we'll help you create that special atmosphere. Our interior panel and bifold doors are 1-3/8" thick.





720 SHAKER 6'8" Douglas Fir



**S2** A 782 SHAKER

Douglas Fir and Western Hemlock



**S2 B** 782 SHAKER - 8'0"

Douglas Fir and Western Hemlock



**S2 B** 

730 SHAKER Douglas Fir and Western Hemlock



S2 A 🗘 760 SHAKER

6'8" Douglas Fir and Western Hemlock



**S2 B** 

760 SHAKER - 8'0" Douglas Fir and Western Hemlock



**S2** A

762 SHAKER Douglas Fir









755 SHAKER Douglas Fir and Western Hemlock



701 Shaker Bifold Douglas Fir

**S2 D** 



702 Shaker Bifold Douglas Fir and Western Hemlock



700 Shaker Bifold Douglas Fir and Western Hemlock

**S2 D** 



705 Shaker Bifold Western Hemlock



20 FP Douglas Fir



82 FP Douglas Fir



30 FP 6'8" Douglas Fir



FP2 D 21 FP Bifold 6'8" Douglas Fir



FP2 D 43 FP Bifold 6'8" Douglas Fir



RP3 B 82 RP 6'8" Douglas Fir



465 RP 465 RP 6'8" 6'8" Douglas Fir Western Hemlock



44 RP Douglas Fir and Western Hemlock



55 RP 6'8" Douglas Fir



RP3 A 66 RP 6'8" Douglas Fir and Western Hemlock



43 RP Bifold Douglas Fir and Western Hemlock



RP3 D 45 RP Bifold 6'8" Douglas Fir and

Western Hemlock



63 RP Bifold Douglas Fir and Western Hemlock

S2 Shaker; 3/8" Flat Panel with Square Sticking

FP2 3/8" Flat Panel with Ovolo Sticking

RP2 1-7/16" Innerbond® Double Hip-Raised Panel wih Ovolo Sticking


RP3 3/4" Double Hip-Raised Panel wih Ovolo Sticking

#### SIZES IN STOCK

	1'6"	1'8"	1'10"	2'0"	2'2"	2'4"	2'6"	2'8"	2'10"	3'0"
A	•	•	•	•	•	•	•	•	•	•
<b>B</b>	•			•		•	•	•		•
D				•			٠			•

Please note that not all models are stocked at each branch.

# KNOTTY ALDER



# CRAFTSMAN COLLECTION | KNOTTY ALDER



FP1

**6801** Clear IG 3'0" x 6'8" Knotty Alder



FP1
6802 TDL | 36802 SDL

Clear IG 3'0" x 6'8" Knotty Alder



FP1

**6803 TDL | 36803 SDL** Clear IG 3'0" x 6'8" Knotty Alder



FP1

6175 | 6170 Sidelites Clear IG 1'2" x 6'8" Knotty Alder



RP2

**37662 SDL** Clear IG 3'0" x 6'8" Knotty Alder



**S1** 

**7662-S**Special Layout
1-5/8" Shaker Muntin Bars
Low-E
3'0" x 6'8"
Knotty Alder



FP1

Four Square® II\* 6961

Black Caming 3'0" x 6'8" Knotty Alder



FP1

Four Square®\* Sidelites

6179 | 6176 Black Caming 1'2" x 6'8" Knotty Alder



FP1

Solano® II 6841

Black Caming 3'0" x 6'8" Knotty Alder



FP1

Avondale® II 36842 SDL

Black Caming 3'0" x 6'8" Knotty Alder



FP1

Valencia™ II 36843 SDL

with optional 9541 dentil shelf Black Caming 3'0" x 6'8" Knotty Alder



FP1

Solano® I Sidelites 6174 | 6171

Black Caming 1'2" x 6'8" Knotty Alder



FP1

Holbrook™ II 6821

Silver Caming 3'0" x 6'8" Knotty Alder



FP1

Cortez™ II 36822 SDL

Silver Caming 3'0" x 6'8" Knotty Alder



FP1

Torrance® II

**36823 SDL** Silver Caming 3'0" x 6'8" Knotty Alder



FP1

Holbrook™ Sidelites 6173 | 6172

Silver Caming 1'2" x 6'8" Knotty Alder



FP1

Ravenna™ II 6931

Black Caming 3'0" x 6'8" Knotty Alder



FP1

Talcott™ II 6932 TDL | 36932 SDL

Black Caming 3'0" x 6'8" Knotty Alder



FP1

Palomar™ II 6933 TDL | 36933 SDL

Black Caming 3'0" x 6'8" Knotty Alder



FP1

Ravenna™ Sidelites 6178 | 6177

Black Caming 1'2" x 6'8" Knotty Alder



FP1

#### Scottsdale Cactus® II 6972

with optional 9541 dentil shelf Black Caming 3'0" x 6'8" Knotty Alder



FP1

#### **Scottsdale Cactus® Sidelites** 6182 | 6185

Black Caming 1'2" x 6'8" Knotty Alder



FP1

#### Northwest Garden® II 6992

Black Caming 3'0" x 6'8" Knotty Alder





#### Northwest Garden® Sidelites 6187 | 6186

Black Caming 1'2" x 6'8" Knotty Alder



FP1

#### California Poppy® II 6962

Black Caming 3'0" x 6'8" Knotty Alder





FP1

#### California Poppy® Sidelites 6181 | 6184

Black Caming 1'2" x 6'8" Knotty Alder



M

#### 7002 - Exterior

Low-E 2'6", 2'8", 2'10", 3'0" x 6'8" Knotty Alder





#### 9541

Knotty Alder Large Tooth



S1 Shaker; 3/4" Flat Panel with Square Sticking

RP2 1-7/16" Innerbond® Double Hip-Raised Panel wih Ovolo Sticking

FP1 3/4" Flat Panel with Ovolo Sticking

IG = 3/4" Insulated Glass TDL = True Divided Lite SDL = Simulated Divided Lite

\* Door glass not reversible. As viewed from exterior of home.





755 3'0" x 6'8" Knotty Alder



FP1

7282 Available standard or 5-1/2" wide stiles 3'0" x 6'8" Knotty Alder



7282\* Available standard or 5-1/2" wide stiles 3'0" x 6'8" Knotty Alder



7465\* Available standard or 5-1/2" wide stiles 3'0" x 6'8" Knotty Alder

# FIRE-RATED DOORS | 20-MINUTE | KNOTTY ALDER



61 9382 Shaker 2'8", 3'0" x 6'8"

Knotty Alder



61 9360 Shaker 2'8", 3'0" x 6'8" Knotty Alder



9282 FP 2'8", 3'0" x 6'8" Knotty Alder Ovolo Sticking



**M3** 9265 RP 2'8", 3'0" x 6'8" Knotty Alder

- UltraBlock® Technology
- No UltraBlock® Technology
- S2 Shaker; 3/8" Flat Panel with Square Sticking
- RP2 1-7/16" Innerbond® Double Hip-Raised Panel wih Ovolo Sticking
- FP1 3/4" Flat Panel with Ovolo Sticking

- 3/4" Fire Rated Flat Panel with Shaker Sticking
- 3/4" Fire Rated Flat Panel with Ovolo Sticking
- **∆3** 1-7/16" Fire Rated Panel with Ovolo Sticking

# INTERIOR FRENCH DOORS | KNOTTY ALDER



1501 Ovolo 1501 Shaker | Quirk Bead with clear

with clear 6'8" Knotty Alder



1501 Ovolo 1501 Shaker | Quirk Bead

with narrow reed 6'8" Knotty Alder



1501 Ovolo 1501 Shaker | Quirk Bead

with rain 6'8" Knotty Alder



1501

1501 Ovolo 1501 Shaker | Quirk Bead

with satin etch 6'8" Knotty Alder



1501 Ovolo 1501 Shaker | Quirk Bead

with seedy baroque 6'8" Knotty Alder



1501 Ovolo 1501 Shaker | Quirk Bead

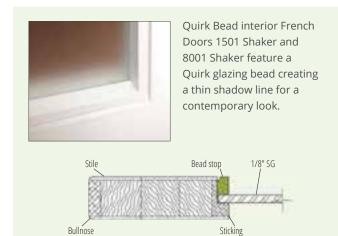
with MIRROR (one or two sides) 6'8" Knotty Alder



Œ

1501 Ovolo 1501 Shaker | Quirk Bead


Pantry 6'8" Knotty Alder




## SIZES IN STOCK

	2'0"	2'4"	2'6"	2'8"	3'0"
G	•	•	•	•	•
<b>(3</b> )	•	•	•		

Please note that not all models are stocked at each branch.



# INTERIOR BARN DOORS | KNOTTY ALDER







**80812** 3'0", 3'6" x 7'0" Knotty Alder

- P 3/4" Plank Panel with 3/8" Wide Grooves
- Featured in Beauty Image

# INTERIOR PANEL DOORS | KNOTTY ALDER





782 Shaker Knotty Alder



S2 B 😭 760 Shaker 6'8" Knotty Alder



755 Shaker 6'8" Knotty Alder



702 Shaker Bifold 6'8" Knotty Alder



700 Shaker Bifold 6'8" Knotty Alder



RP3 B 82 RP Knotty Alder



465 RP 6'8" Knotty Alder



43 RP Bifold Knotty Alder

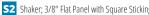


45 RP Bifold Knotty Alder

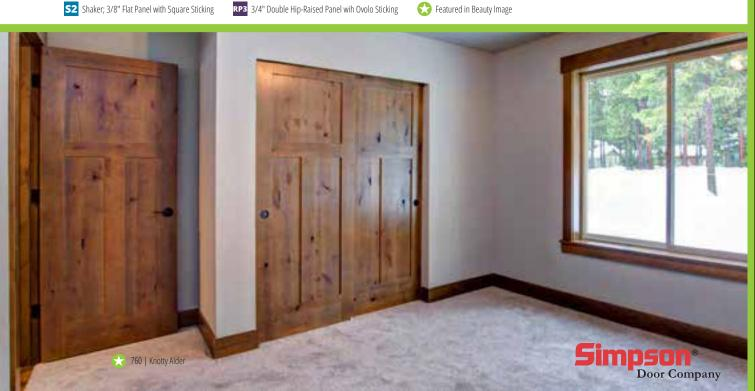
#### **SIZES IN STOCK**


	1'6"	2'0"	2'4"	2'6"	2'8"	3'0"
B	٠	٠	٠	٠	٠	•
D		٠		٠		•

Please note that not all models are stocked at each branch.














# REDI-PRIME® DOORS



8760

Redi-Prime® interior French, panel and bifold doors afford you classic stile and rail construction in a wide array of door designs. These doors are primed and ready to paint, and are a smart choice for homeowners wanting a painted look with the durable security of an all-wood door.

All interior Redi-Prime doors are 1-3/8" thick and come with a 10-year warranty.





# INTERIOR FRENCH DOORS | REDI-PRIME®





**8010 Ovolo** Clear Glass 10-Lite 6'8"

Redi-Prime®



G

8012 Ovolo 8'0"

Clear Glass 12-Light 8'0" Redi-Prime®



G

#### 8001 Ovolo 8001 Shaker | Quirk Bead

Clear, narrow reed, rain, satin etch, seedy baroque or mirror (one or two sided) 6'8"

Also available in 8'0" Redi-Prime®





#### 8001 Ovolo 8001 Shaker | Quirk Bead

Pantry 6'8" Redi-Prime®





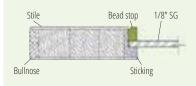
# 8001 - 8'0" OPEN Ovolo

Clear, narrow reed, rain, satin etch, seedy baroque or mirror (one or two sided) 8'0" Redi-Prime®

**8001 Pantry Ovolo** (shown) 8'0" Redi-Prime®



Quirk Bead interior French Doors 1501 Shaker and 8001 Shaker feature a Quirk glazing bead creating a thin shadow line for a contemporary look.



# INTERIOR BARN DOORS | REDI-PRIME®





**89812** 3'6" x 7'0" Redi-Prime®







Redi-Prime®

8720 Shaker



8001 Shaker 8'0" Redi-Prime®

S2 **G** 



S2 (A) 8782 Shaker Redi-Prime®



8782 Shaker 8'0" 8'0" Redi-Prime®



8730 Shaker Redi-Prime®



8760 Shaker Redi-Prime®



8760 Shaker 8'0" 8'0" Redi-Prime®



**S2** (A) 8755 Shaker

Redi-Prime®



8701 Shaker Bifold

Redi-Prime®



8702 Shaker Bifold 6'8" Redi-Prime®



S2 D 8700 Shaker Bifold Redi-Prime®



8705 Shaker Bifold Redi-Prime®

S2 D



8020 FP 6'8" Redi-Prime®



FP2 B 8082 FP Redi-Prime®



FP2 B 8030 FP 6'8" Redi-Prime®



8055 FP 6'8" Redi-Prime®



8021 FP Bifold 6'8" Redi-Prime®



8043 FP Bifold 6'8" Redi-Prime®



<b>S2</b>	Shaker;	3/8"	Flat	Panel	with	Square	Stickin

# FP2 3/8" Flat Panel with Ovolo Sticking

Featured in Beauty Image

#### SIZES IN STOCK

	1'6"	1'8"	1'10"	2'0"	2'2"	2'4"	2'6"	2'8"	2'10"	3'0"
A	•	•	•	•	٠	٠	•	•	•	•
B	•			•		•	•	•		•
G				•		٠	•	•		٠
D				•			•			•
•				•		٠	•			

Please note that not all models are stocked at each branch.



6424, with 6425 sidelites (8'0") and 4733 transom | Douglas Fir

Your Simpson door has been handcrafted to last for years to come. And like any piece of fine furniture, it needs proper finishing and periodic maintenance to keep it performing at its best. For a long-lasting, beautiful Simpson door, please follow the instructions as outlined in the care & finishing section of the Simpson website at simpsondoor.com/care-finishing/. Failure to follow Simpson's care & finishing recommendations will void the door's warranty.

#### FITTING AND HANGING

- When hanging the door, allow adequate clearance for swelling of door or frame in damp weather. Allow approximately 3/16" clearance for swelling when the door is installed in fully dry conditions. Jambs must be plumb.
- 2. Do not cut doors down in height

- by more than 2" (1-1/2" maximum from bottom or 1" on doors with UltraBlock® technology, 1/2" maximum from top). Care should be taken in cutting doors down in width to avoid exposing engineered components. Use a sharp fine-tooth saw for trimming ends of doors.
- Caution must be used to avoid impairing the strength of the door when fitting for locks. Allow at least 1" of wood back of mortise.
- 4. Use three hinges on doors up to 7' in height and four hinges on doors over 7'. Hinges must be set in a straight line to prevent distortion.
- 5. Jambs and stops must be set square and plumb.
- For best performance and to meet the standard Simpson warranty, any exterior door should be installed under an overhang or with

sufficient protection. Adequate overhang depends on typical weather conditions of the area where the door is installed, but at the minimum means an overhang projecting a distance from the structure equal to one half the distance between the bottom of the door and the bottom of the overhang (see figure 1).



Figure 1



7228

- 7. If an adequate overhang is not feasible, Simpson offers a selection of products warranted for this application, including a five-year limited warranty on doors featuring WaterBarrier® technology and a ten-year limited warranty on Nantucket® Collection doors.
- 8. Do not use dark colored stains or paints.
- 9. Immediately after cutting and fitting (before hanging), seal all cut surfaces and ends of door with an effective quality sealer. See exterior and interior finishing recommendation for complete instructions.
- 10. Prior to exterior exposure, doors must be finished with complete finish system.
- 11. To minimize heat loss and save energy, use weather stripping.

#### **MAINTENANCE**

Your Simpson door's finish will require some simple, periodic maintenance to keep it looking great and provide proper protection against the elements. Regular finish maintenance is also a requirement of the warranty that's included with every Simpson door.

Here are some signs to watch for. They indicate that it's time for some simple, easy-to-perform maintenance:

- Hairline cracks in the top coat of finish.
- Changes in the color of the finish.
- Changes in the texture of the finish, such as flaking or scaling.
- Dullness or chalkiness in the finish.

If you live in a severe climate or your entry receives a lot of direct sunlight from a southern or western exposure, you'll want to examine your door's finish often. Depending

on the conditions, you may also need to maintain the door finish more frequently.

It is important to note that wood has inherent dynamic qualities. Over time, small surface "imperfections" may appear, and the door may shrink or swell slightly as it "breathes" with climate changes. These characteristics are perfectly normal, reflecting the natural aging process of a wood door, and they should not be considered defects. To minimize these occurrences, protect your door with the right finish and an adequate overhang.

For more information on the care and finishing of a Simpson door, please visit:

simpsondoor.com/care-finishing



When you engineer doors designed to last generations, you can feel confident in assuring their durability. That's why Simpson doors are backed by some of the strongest warranties in the business. Enjoy peace-of-mind from our industry-leading warranties that are strong, secure and long-lasting ... like our doors.

#### SIMPSON® LIMITED WARRANTY

Simpson Door Company ("Simpson") warrants that each panel door bearing the Simpson brand and identification mark complies with Industry Standard NWWDA I.S.6. and all revisions in effect as of the date of manufacture, and Simpson further warrants, except as stated below, that each such door, at the time of the shipment from Simpson, is of good material and workmanship and free from defects that would render such door unserviceable or unfit for the ordinary, recommended use. The Simpson limited warranty applies to new doors other than those sold "as is". Warranty periods for specific doors and door components, and exclusions, follow:

#### ONE YEAR EXTERIOR DOOR AND FIRE DOOR WARRANTY

For doors used in an exterior application, other than as specified herein, and for fire-rated interior doors, this warranty shall survive for one year after the date of shipment from Simpson. This warranty applies to doors properly sealed, finished and, in the case of exterior applications, hung in a location protected from exposure to direct sun or rain under normal conditions. See specific Fitting and Hanging instructions.

#### TEN YEAR INTERIOR DOOR WARRANTY

For doors used in an interior application (defined as being exposed to controlled interior climactic conditions on both sides of the door), this warranty shall survive for ten years after the date of shipment from Simpson. This warranty applies to doors properly sealed, finished and hung. See specific Fitting and Hanging instructions. The ten year warranty on interior doors does not apply to fire-rated interior doors, doors with resin panels, or doors used in commercial, hospitality or multi-family applications, in which case, the one year warranty will apply. The ten year warranty applies only to the original end-user and is not transferable.

#### TEN YEAR NANTUCKET® COLLECTION LIMITED WARRANTY

For Nantucket Collection doors—defined as using Nantucket construction methods—in Sapele Mahogany, Douglas Fir or Nootka Cypress wood species, this warranty shall survive for ten years after the date of shipment from Simpson. This warranty applies to doors properly sealed and finished per Simpson's Care and Finishing instructions. The ten year warranty on Nantucket Collection doors does not apply to doors used in commercial, hospitality or multi-family applications. Further, face-checking is considered a natural characteristic and shall not be considered a defect. The ten year warranty applies only to the original end-user and is not transferable.

#### FIVE YEAR PERFORMANCE SERIES® WITH WATERBARRIER® TECHNOLOGY DOOR LIMITED WARRANTY

For all doors that include WaterBarrier technology over the exterior surface of the door, this warranty shall survive for five years after the date of shipment from Simpson. This warranty applies to doors properly sealed and finished per Simpson's Care and Finishing instructions. The five year warranty on doors with WaterBarrier technology does not apply to doors used in commercial, hospitality or multi-family applications. The five year warranty applies only to the original end-user and is not transferable.

#### FIVE YEAR PERFORMANCE SERIES® WITH ULTRABLOCK® TECHNOLOGY DOOR LIMITED WARRANTY

For all doors that include UltraBlock® technology in the bottom of the door stiles, this warranty shall survive for five years after the date of shipment from Simpson. This warranty applies to the stiles and bottom rails of doors properly sealed, finished and, in the case of exterior applications, hung in a location protected from exposure to direct sun or rain under normal conditions. See specific Fitting and Hanging instructions. Other door components are subject to Simpson's one year limited warranty.

## FIVE YEAR LIMITED INSULATED GLASS WARRANTY

Simpson Door Company warrants that standard clear insulated glass units will not, for a period of five (5) years after the date of shipment from Simpson, develop material obstruction of vision between the interior glass surfaces caused by failure of the hermetic seal. This warranty shall not apply to units with broken glass, glass units installed by others, or units that have retrofit films applied. Simpson's liability under this warranty shall be limited to shipping a replacement glass unit.

#### LIMITED LIFETIME INNERBOND® WARRANTY

Simpson further provides a limited lifetime warranty on Innerbond panels against splitting through the entire panel due to rain, sun, weather, and other such factors exclusive of major calamity.

In the event an Innerbond panel splits through, Simpson will ship a replacement door. If Simpson has discontinued manufacturing the door type/style with the Innerbond panel warranty claim, Simpson will issue a replacement door equal to or less than the original price of the original door purchase.

For more information on these warranties or for details on limitations, exclusions or how to make a claim, please visit: simpsondoor.com/warranties









If you didn't find what you are looking for in this brochure, let your Alliance Door Products Representative help you create a one-of-a-kind door to fit your needs. From wood specie selection to design, we will guide you through the process of creating a custom door.





# OPENING OPPORTUNITIES...



# Alliance Door Products, LLC. of Seattle

4095 142<sup>nd</sup> Avenue East, Suite 100 Sumner, WA 98390

info.seattle@alliancedoorproducts.com 253.867.5080

#### Alliance Door Products, LLC. of Spokane

3808 Sullivan Road # 26L Spokane, WA USA 99216-1670

info.spokane@alliancedoorproducts.com 509.892.9990

# Alliance Door Products, LLC. of Portland

26277 SW 95<sup>th</sup> Ave, Suite 405 Wilsonville, OR USA 97070

info.portland@alliancedoorproducts.com 503.924.5664

# Alliance Door Products Canada Inc. of Abbotsford

Unit #1, 2076 Townline Rd. Abbotsford, BC V2T 6E5

info.abbotsford@alliancedoorproducts.com 604.850.8862

# **Alliance Door Products Canada Inc. of Calgary**

6775 – 76 Avenue SE Calgary, AB T2C 5M1

info.calgary@alliancedoorproducts.com 403.265.7194

# Alliance Door Products Canada Inc. of Edmonton

#28, 12622 – 184<sup>th</sup> St NW Edmonton, AB T5V 1T4

info.edmonton@alliancedoorproducts.com 780.463.1162

## Alliance Door Products Canada Inc. of Winnipeg

#100 – 55 Furniture Park Winnipeg, MB R2G 3W1

info.winnipeg@alliancedoorproducts.com 204.661.1004